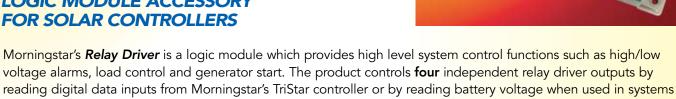


RELAY DRIVER

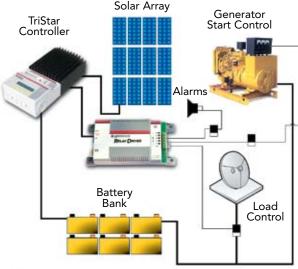
LOGIC MODULE ACCESSORY



Typical Functions

with other controllers.

- High and Low Alarm Contacts for Industrial Applications
- Load Control Including High **Power Applications (pumps** and large motors)
- Temperature Controlled Settings for Battery Fans or Cooling Vents
- Generator Start Functions
- Auxiliary AC Backup Charge **Control**



■ = External Relay

Data Control Input Options

Connected to a TriStar Controller:

Battery voltage, charge/load current, battery temperature, TriStar heatsink temperature, PWM duty cycle, PV/load voltage, and all TriStar alarms or faults.

Used in Systems with Other Controllers:

Battery voltage, Relay Driver temperature, input voltages from other sources.

Key Features and Benefits

Cost Effective

The four channels provide up to four high level system control functions at a lower cost compared to other alarm and generator start packages.

High Reliability

Each channel has complete electronic protections for high reliability.

Flexibility

The system designer may choose the exact relay needed for each application including a wide range of current ratings and solid state, mechanical or mercury displacement relays.

Fully Programmable

It is easy to program the Relay Driver with the included PC software via serial RS-232 port connection. Data is stored in non-volatile memory. The Relay Driver is pre-programmed with four commonly used settings.

Advanced Generator Control

Provides flexible parameters to control one, two or three-wire generator schemes and complete control of preheat, crank, ignition and cool-down.

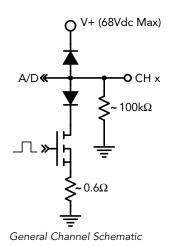
Industrial Design


Each relay driver output may be controlled directly by MODBUS commands via the RS-232 for use with PLC's and other industrial hardware. Mounts to a DIN rail or a flat surface.

LED Indicators

Displays power and status of each channel as well as faults and data sampling intervals.

RELAY DRIVER LOGIC MODULE ACCESSORY





DIN Rail Mounted Relay Driver with Relays

Electrical

 System Voltage 12 to 48 Volts*

 Max. Channel Current 750 mA

Accuracy

Voltage $2\% \pm 50 \text{ mV}$ ± 2°C Temperature

 Min. Operating Voltage 8 Volts

 Max. Operating Voltage 68 Volts

< 20 mASelf-consumption

 Temperature Sensor Range

-40°C to +85°C

Transient Surge

Protection 1500 W / channel

 Comm. Ports (opto-isolated) (2) RJ-11 meter bus connections

(1) 9-pin serial RS-232

Electronic Protections

Reverse Polarity Protection

Short-Circuit Protection

Overcurrent Protection

Lightning and Transient Surge Protection

Mechanical

 Dimensions Length: 16.3 cm / 6.4 inch Width: 8.1 cm / 3.2 inch

Depth: 3.3 cm / 1.3 inch

Weight 0.2 kg / 0.4 lb

 Largest Wire 1.0 to 0.25 mm² 16 to 24 AWG

0.4 Nm / 3.5 in-lb Torque Terminals

 Enclosure Type 1, indoor rated

 DIN Rail Attachment 35 mm standard

Environmental

 Operating Temperature -40°C to +45°C

 Storage Temperature -55°C to +85°C

 Humidity 100% (NC)

 Tropicalization Conformal coating on both sides

of printed circuit board

WARRANTY: Five year warranty period. Contact Morningstar or your authorized distributor for complete terms.

AUTHORIZED MORNINGSTAR DISTRIBUTOR:



8 Pheasant Run Newtown, PA 18940 USA Tel: +1 215-321-4457 Fax: +1 215-321-4458 E-mail: info@morningstarcorp.com Website: www.morningstarcorp.com

^{*}voltage of user selected relays must be same as battery voltage